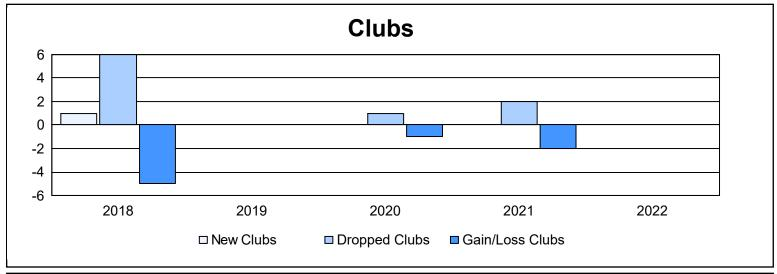
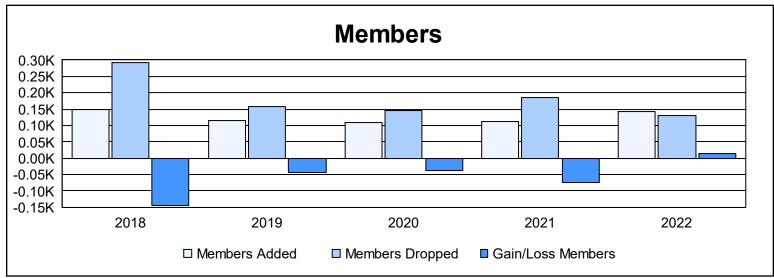
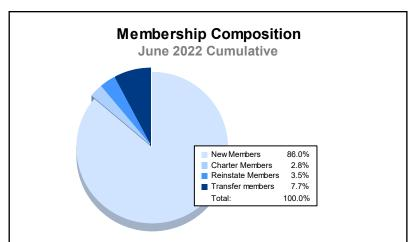
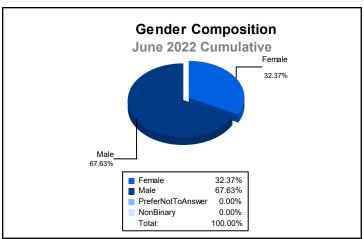
District 13 OH3 As of June 2022 Cumulative

Year	New Clubs	Dropped Clubs	Gain/ Loss Clubs	New Members	Charter Members	Reinstate Members	Transfer Members	Total Member Added	Total Members Dropped	Gain/ Loss Members
2017-2018	1	6	-5	94	27	5	24	150	293	-143
2018-2019	0	0	0	99	5	8	3	115	159	-44
2019-2020	0	1	-1	103	2	1	2	108	147	-39
2020-2021	0	2	-2	81	3	2	25	111	185	-74
2021-2022	0	0	0	123	4	5	11	143	130	13
Average	0	2	-2	100	8	4	13	125	183	-57









MBR0065 Page 2 of 2 10/11/2022 7:47:41AM